

Report on External Gender Audit 2023-2024

13.02.2025



Internal Quality Assurance Cell (IQAC) ST. XAVIER'S COLLEGE (AUTONOMOUS)

(Recognized as "College with Potential for Excellence" by UGC)
(Accredited at A⁺⁺ Grade with a CGPA of 3.66 / 4 in Cycle IV by NAAC)

PALAYAMKOTTAI - 627002







Internal Quality Assurance Cell (IQAC)

St. Xavier's College (Autonomous)

(Recognized as "College with Potential for Excellence" by UGC)
(Accredited at A++ Grade with a CGPA of 3.66 / 4 in IV Cycle by NAAC)
National Institutional Ranking Framework (NIRF) - 36th Rank 2024



Website: www.stxavierstn.edu.in

email: sxciqac@stxavierstn.edu.in, sxc.iqac2022@gmail.com




SXC-IQAC/2024-2025 / N-33, dated: 10.02.2025

NOTICE

Dear Fathers and Professors,

The IQAC Fourth meeting for the academic year 2024–2025 will be held on 13.02.2025 at 11.30 a.m. in Conference Hall. Kindly accept this short notice and make it convenient to attend the meeting and share your valuable suggestions.





ST. XAVIER'S COLLEGE (AUTONOMOUS) PALAYAMKOTTAI - 627 002



(Recognized as "College with Potential for Excellence" by UGC & Accredited by NAAC at A++ Grade with a CGPA of 3.66 out of 4)

INTERNAL QUALITY ASSURANCE CELL (IQAC)

Venue: Conference Hall

Time: 11.45 a.m.

Date: 13.02.2025

72nd IQAC Meeting (2024-2025)

Agenda

- 1. Prayer
- 2. Minutes of the 71st IQAC Meeting and Action Taken Report
- 3. Presentation on External Gender Audit for the Academic Year 2023 2024

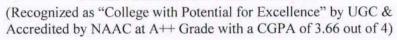
4. Any other matters

Director

Principal
PRINCIPAL
ST. XAVIER'S COLLEGE
(Autonomous)
PALAYAMKOTTAI



ST. XAVIER'S COLLEGE (AUTONOMOUS) PALAYAMKOTTAI - 627 002





External Gender Audit

Venue: Conference Hall, SXC, Palayamkottai

Date: 13.02.2025

External Members:

| Name | Designation | Signature |
|--------------------------------|---|--------------------|
| Dr. E. Enanalap Periyar | Assistant Professor Director i/c - Youth Welfare Department Department of Criminology and Criminal Justice Manonmaniam Sundaranar University Abishekapatti, Tirunelveli – 627 012 | E fra Salvier |
| Lt. Dr. E. Angel Saral Rose | Assistant Professor & Associate NCC Officer Sarah Tucker College (Autonomous) Perumalpuram, Tirunelveli Tamil Nadu – 627007 | S. dugel |
| Mrs. M. Vinodhini | Assistant Professor of Computer Science Assistant Coordinator Internal Quality Assurance Cell Rose Mary College of Arts & Science Kongandanparai Tirunelveli | M. Vinod? |
| Mrs. J. Sundara Kani | Social Worker PACHE Trust Tirunelveli | Gr. Show 13/2/2023 |

| Name | Designation | Signature |
|--------------------------------|----------------------|-----------------|
| Rev. Fr. Dr. Godwin Rufus, S.J | Principal & Chairman | |
| Dr. R. Azhagu Raj | Director, IQAC | Phann |
| Dr. J. Sahaya Mary | Asst. Director, IQAC | J. Sahaya Noany |

| Administrators: | | |
|----------------------------------|--|--------------|
| Rev. Fr. Dr. G. Pushparaj, S.J | Secretary | |
| Dr. A. Lourdusamy | Deputy Principal | |
| Dr. S. Athisayanathan | Controller of Exams | an amsung |
| Dr. R. Geetha | Dean of Science | P. Quel |
| Dr. S. Aloysius Albert | Dean of Arts | Dani |
| Dr. D. Prem Anand | Dean of Research & UGC Affairs | 1 |
| Dr. A. Arockia Dass | Dean of Students | AAnins |
| Dr. T. Shamila Joster | Dean of Women Students | 8 mg |
| Dr. F.X. Robert Bellarmine | Dean of Service Organization | 1. Dur |
| Dr. J. Margaret Sangeetha | Dean of Service Organization | J. Mest Brei |
| Member from the Management | | |
| Rev. Fr. Dr. S. Ignacimuthu, S.J | Rector | |
| Teachers | | |
| Dr. P. Raja | Assistant Professor & Head, Dept. of Zoology | plyn |
| Dr. Y. Jaya Vinse Ruban | Assistant Professor & Head, Dept. of Chemistry | Fn1 |
| Dr. A. Natarajan | Assistant Professor & Head Dept. of Data Science | A-024 |
| Dr. M. Balaselvi | Assistant Professor & Coordinator Dept. of Tamil | M. Bales |
| Dr. T. Rita Rebakah | Dean, XIBA | |
| Dr. R. Princee | Assistant Professor & Head Dept. of English | R. Poni |
| Dr. G. Shunmuga Sundaram | Assistant Professor & Head (i/c) Dept. of Criminology & Forensic Science | C. But |
| Dr. L. Joelri Michael Raj | Assistant Professor & (HoD i/c) Dept. of Botany | - |

| Dr. J. Rexy | Assistant Professor, Coordinator Dept. of Computer Science | East |
|-------------------------|---|----------|
| Placement Cell | | |
| Dr. S. Chidambaranathan | mbaranathan Placement Officer | |
| Administrative Staff | | |
| Mr. K. Sundararajan | Office Superintendent | - |
| Special Invitees | | |
| Dr. M. Johnson Gritto | Director, UBA & Standard Club | MAS |
| Dr. S. Anna Venus | Director, Energy Research Centre | 5 mallem |
| Dr. S. Saraswathi | Assistant Professor HoD, Dept. of Computer Applications | Harametr |

Pharos

Principal

CONTENTS

| S. No | | Page No. |
|-------|--|----------|
| I. | Introduction | 1-3 |
| | 1. About the College | |
| | 2. Accreditation and Recognition | |
| | 3. Gender Audit - Jesuit Policy | |
| | 4. Gender Audit – Govt. of India | |
| | 5. Gender Audit – HEI – NAAC | |
| II. | Curricular Aspects | 4 |
| III. | Teaching, Learning and Evaluation | 5 – 8 |
| | a. Gender-wise distribution of the total number of teachers in the college | |
| | for the academic year 2023–2024 | |
| | b. Gender-wise distribution of total administrative representation by | |
| | faculty members for 2023-2024 | |
| | c. Gender-wise distribution of the total number of research guides for | |
| | 2023-2024 | |
| | d. Gender-wise details of papers published in journals from 2023-2024 | |
| | e. Gender-wise details of conference attended with paper presentations by | |
| | teachers (2023-2024) | |
| | f. Gender-wise details of papers published in conference / seminar | |
| | proceedings (2023-2024) | |
| | g. Gender-wise details of books and book chapters published (2023-2024) | |
| | h. Total No. of Women Non-Teaching Staff | |
| IV. | Students Strength - (2023 - 2024) | 9 – 12 |
| | a. Gender-wise distribution of undergraduate students in the college | |
| | b. Year-wise total number of female undergraduate students | |
| | c. Department-wise total number of female undergraduate students | |
| | d. Gender-wise distribution of postgraduate students in the college | |
| | e. Year-wise total number of female postgraduate students | |
| | f. Department-wise total number of female postgraduate students | |
| | g. Gender-wise distribution of Ph.D. scholars in the college | |
| | h. Department-wise total number of female Ph.D. scholars | |
| V. | Students Category Wise Details | 13 - 15 |
| | a. Category-wise distribution of female undergraduate students for the | |
| | academic year 2023-2024 | |
| | b. Category-wise distribution of female postgraduate students for the | |
| | academic year 2023-2024 | |

| | c. Category-wise distribution of female Ph. D Scholars for the academic year 2023-2024 | |
|-----------|--|---------|
| VI. | Examination Result Analysis – 2023 - 2024 | 16 - 19 |
| | a. Year-wise performance of female undergraduate Arts students | |
| | b. Year-wise performance of female undergraduate Science students | |
| | c. Year-wise performance of female postgraduate Arts students | |
| | d. Year-wise performance of female postgraduate Science students | |
| VII. | Scholarship Details | 20 - 21 |
| V 11. | a. SC/ST Post-Matric Scholarship details for female students (2023-2024) | 20 21 |
| | b. TN. Govt. Pudhumai Penn Scheme | |
| | c. OBC Post-Matric Scholarship: Details for female students (2023-2024) | |
| | d. JES Details for Female students for the academic year 2023 – 2024 | |
| | e. Ph. D Scholar Fellowship (2023 – 2024) | |
| | f. Beneficiaries of One Rupee Scheme (2023 – 2024) | |
| | g. Beneficiaries of Break Fast & Mid-Day Meal Scheme (2023 – 2024) | |
| VIII. | Placement | 22 – 24 |
| | a. Gender-wise details of placement for the Academic Year 2023 – 2024 | |
| | b. Placement Details of Female Students for the Academic Year 2023 – 2024 | |
| | c. Placement Details of Female Under Graduate (UG) Students for the | |
| | Academic Year 2023 – 2024 | |
| | d. Placement Details of Female Post Graduate (PG) Students for the | |
| | Academic Year 2023 – 2024 | |
| IX. | Higher Studies | 25 – 26 |
| | a. Gender-wise details of the total number of students pursuing higher studies for the Academic Year 2023 – 2024 | |
| | b. Number of Female Students pursuing higher studies for the Academic Year 2023 – 2024 | |
| | c. Number of Female Arts and Science Under Graduate (UG) Students | |
| | pursuing higher studies for the Academic Year 2023 – 2024 | |
| | d. Number of Female Arts and Science Post Graduate (PG) Students | |
| ** | pursuing higher studies for the Academic Year 2023 – 2024 | 25 |
| X. | Service Organizations | 27 |
| | a. NCC Enrollment Details (2023 – 2024)b. NSS Enrollment Details (2023 – 2024) | |
| | c. NSS & YRC Blood Doner List (2023 – 2024) | |
| | d. Centre For Women's Studies - 2023 – 2024 | |
| XI. | Sports | 28 - 32 |
| XII. | Representation in all Institutional committees / Academic / Administrative Bodies | 33 – 35 |
| | Annexure | 36 |



ST. XAVIER'S COLLEGE (AUTONOMOUS) PALAYAMKOTTAI - 627 002



(Recognized as "College with Potential for Excellence" by UGC & Accredited by NAAC at A++ Grade with a CGPA of 3.66 out of 4)

I. a. Introduction

St. Xavier's was established at Palayamkottai in 1923 by Jesuit Fathers of the Jesuit Madurai Province with an aim of preparing generations of students for a happy, healthy and harmonious life. It is a grant-in-aid, institution recognized by the UGC Act under sections 2(f) and 12(B). The college is affiliated to the Manonmaniam Sundaranar University. In recognition of its service and excellence, the college was granted autonomy in 1987.

I. b. Accreditation and Recognition

The NAAC accredited at A++ grade with a CGPA of 3.66 out of 4 in IV cycle in 2019. In recognition of obtaining highest grades in NACC in consecutive cycles, the Ministry of Human Resource Development, Govt. of India awarded the college the "Best performing Institution in India". STAR college scheme has been awarded by DBT, Govt. of India. In the ranking conducted by NIRF, the college ranks 36th in College Category in 2024. Today more than 4500 students study in 15 post graduate and 9 under graduate departments. Doctoral research is carried out in 12 departments.

I. c. Gender Audit:

Jesuit Policy: GC 34's Decree 14, *Jesuits and the Situation of Women in Church & Civil Society and Jesuit Madurai Province Policy-SXC IT Policy*...

Gender equality means that women and men shall have the **same opportunities**, **rights** and **obligations across all areas of life**. It embodies an even **distribution of power and influence**, **equal opportunities** for economic independence and **access to education** as well as **equal conditions regarding employment** and **opportunities for development**.

UNSDG-5



I. d. Govt. of INDIA

- The Indian Constitution promotes gender equality through several articles and principles.
- Preamble: The Preamble itself sets the goal of securing to all citizens equality of status and opportunity.
- Article 14: This enshrines the equality before law and equal protection of laws for all, regardless of sex. Article 15(1) and (3): Article 15(1) prohibits discrimination on the basis of sex, while Article 15(3) empowers the State to make special provisions for women and children. This allows affirmative action programs to bridge the gender gap.
- Article 16(1): Guarantees equality of opportunity for all citizens in public employment and appointments, irrespective of sex.
- Fulfils Equality Goals: The Indian


 Constitution promotes gender equality, and
 a gender audit helps HEIs work towards
 that goal by identifying areas for improvement.



I. e. HEI -NAAC

- **Proactive Approach:** Even without a formal requirement, a gender audit allows the HEI to be proactive in addressing potential gender bias and creating a safer, more inclusive environment.
- **Promotes Gender Equality:** It helps identify and address gender biases in areas like policies, practices, and the overall campus culture. This can lead to a fairer and more equitable learning environment for all genders.
- Inclusive Learning: By examining curriculum and teaching methods, gender audits can ensure educational content is presented in a way that is inclusive of all genders. This can improve learning outcomes for everyone.
- Identifies Strengths and Weaknesses: The audit process itself fosters dialogue among various stakeholders in the HEI. This self-reflection helps the institution identify areas where they are excelling in gender equality and areas needing improvement.
- Creates a Safe Space: Gender audits assess safety measures for women and girls, including faculty, staff and students. This can help identify areas where security needs to be improved to prevent gender-based violence and harassment. Overall, gender audits are a crucial tool for HEIs to strive towards a more equitable and inclusive educational experience for all.



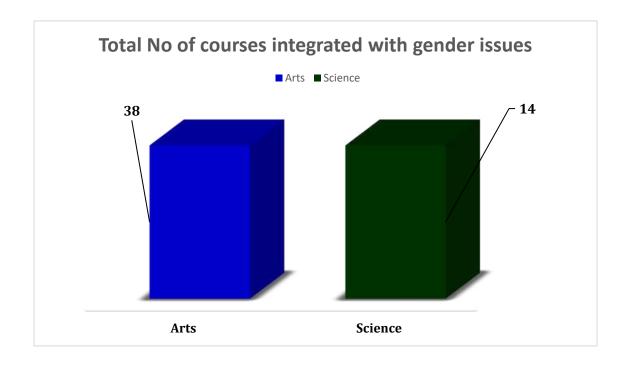


External Gender Audit – 2023 - 2024

II. Curricular Aspects:

Total no. of courses integrated with gender issues at the undergraduate (UG) & postgraduate (PG) levels is <u>52</u>

| Courses integrated with gender issues | Total Number | Percentage |
|---------------------------------------|--------------|------------|
| Arts | 38 | 73% |
| Science | 14 | 27% |



III. Teaching, Learning and Evaluation

Table: III. a Gender-wise distribution of the total number of teachers in the college for the academic year 2023–2024

| Year | Total Faculty | Male | Percentage | Female | Percentage |
|-------------|----------------------|------|------------|--------|------------|
| 2022 - 2023 | 230 | 131 | 57% | 99 | 43% |

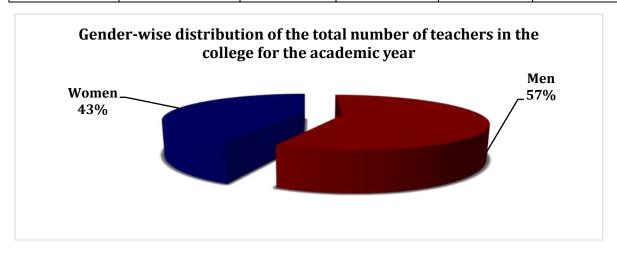


Table: III. b. Gender-wise distribution of total administrative representation by faculty members for 2023-2024

| Year | Total | Male | Percentage | Female | Percentage |
|-------------|-------|------|------------|--------|------------|
| 2022 - 2023 | 50 | 30 | 60% | 20 | 40% |

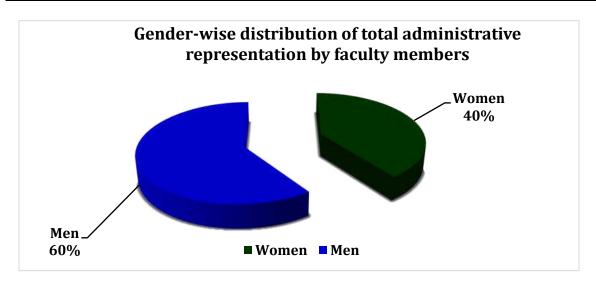


Table: III. c. Gender-wise distribution of the total number of research guides for 2023-2024

| Year | Total | Male | Percentage | Female | Percentage |
|-------------|-------|------|------------|--------|------------|
| 2022 - 2023 | 89 | 59 | 66.3% | 30 | 33.7% |

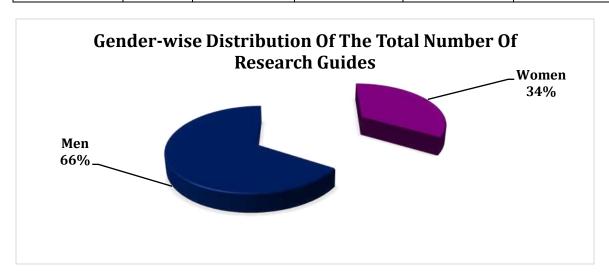


Table: III. d. Gender-wise details of papers published in journals from 2023-2024

Total no. paper published in journal 2023 – 2024: 216

| | | Percentage |
|---------------------------------|----|------------|
| Paper published by Female Staff | 27 | 11% |
| Paper published by Male Staff | 33 | 15% |




Table: III. e Gender-wise details of conference attended with paper presentations by teachers (2023-2024)

| | | Percentage |
|----------------------|----|------------|
| No. of. Female Staff | 16 | 7% |
| No. of. Male Staff | 21 | 9% |
| Total | 37 | |

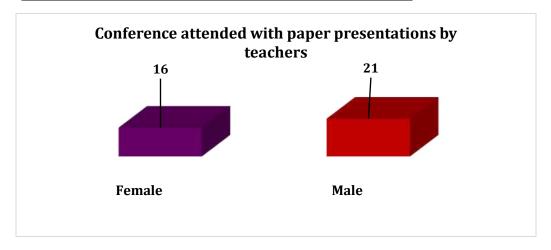


Table: III. f. Gender-wise details of papers published in conference / seminar proceedings (2023-2024)

| | | Percentage |
|----------------------|----|------------|
| No. of. Female Staff | 18 | 7.8% |
| No. of. Male Staff | 18 | 7.8 % |
| Total | 36 | |

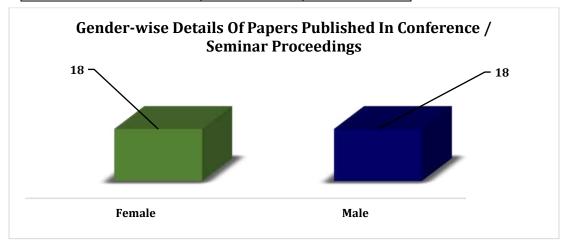
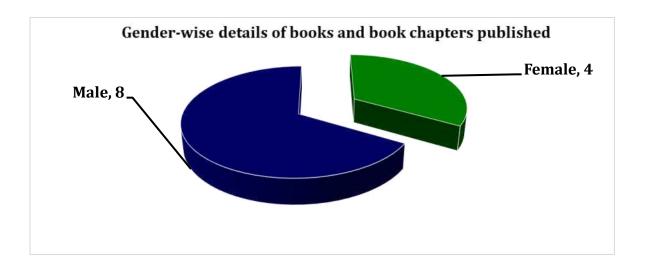


Table: III. g. Gender-wise details of books and book chapters published (2023-2024)

| | | Percentage |
|----------------------|----|------------|
| No. of. Female Staff | 4 | 1.7 % |
| No. of. Male Staff | 8 | 3.5 % |
| Total | 12 | |



III. h. Total No. of Women Non-Teaching Staff: 19

Group 'C' - 12

Group 'D' – 7

IV. Students Strength:

Table: IV. a. Gender-wise distribution of undergraduate students in the college (2023 - 2024

| Year | Total | Male | Percentage | Female | Percentage | Transgender |
|-------------|-------|------|------------|--------|------------|-------------|
| 2023 - 2024 | 3752 | 2151 | 57.32% | 1600 | 42.64% | 1 |

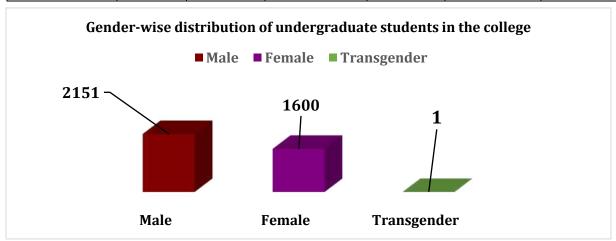


Table: IV. b Year-wise total number of female undergraduate students (2023-2024)

| Total Female Students 2023 – 2024 | | | | | | |
|-----------------------------------|-------|-------|--|--|--|--|
| I year 545 39.7% | | | | | | |
| II year | 46.0% | | | | | |
| III year | 500 | 42.9% | | | | |

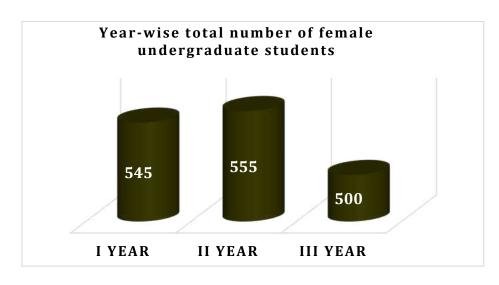


Table: IV. c. Department-wise total number of female undergraduate students (2023-2024)

| Year | Female Students in Arts Department | | Female Students in Science Department | |
|-------------|---------------------------------------|--|--|--------|
| 2023 – 2024 | 938 58.64% | | 662 | 41.36% |

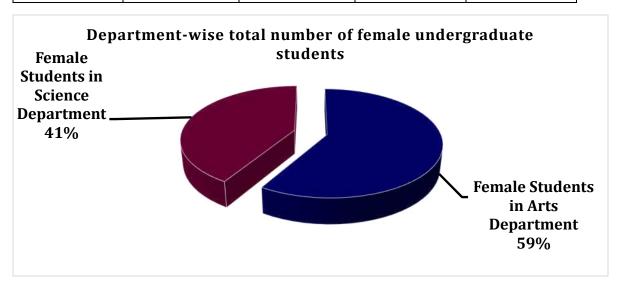


Table: IV. d Gender-wise distribution of postgraduate students in the college (2023-2024)

| Year | Total | Male | Percentage | Female | Percentage |
|-------------|-------|------|------------|--------|------------|
| 2023 - 2024 | 747 | 280 | 37.5% | 467 | 62.5% |

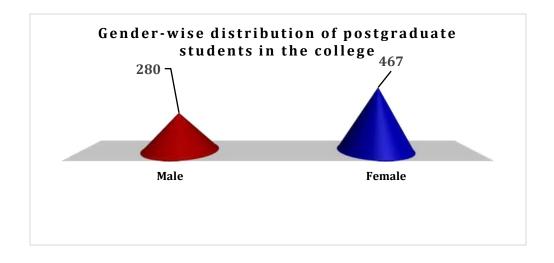


Table: IV. e. Year-wise total number of female postgraduate students (2023-2024)

| Total Female Students 2023 – 2024 | | | | | |
|-----------------------------------|--|--|--|--|--|
| I year 260 63.57% | | | | | |
| II year 207 61.24% | | | | | |

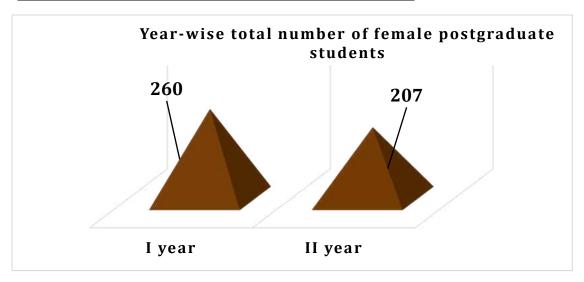


Table: IV. f. Department-wise total number of female postgraduate students (2023-2024)

| Year | Female Students in Arts Department | Female Students in Science Department |
|-------------|---------------------------------------|---------------------------------------|
| 2023 - 2024 | 240 | 227 |

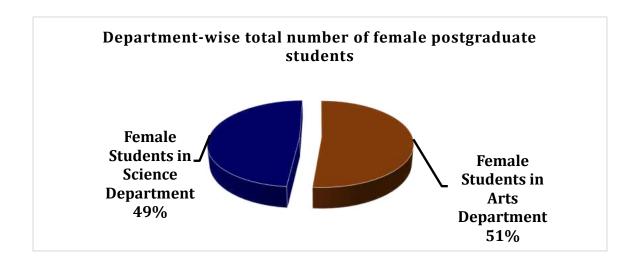


Table: IV. g. Gender-wise distribution of Ph.D. scholars in the college (2023-2024)

| Year | Total | Male | Percentage | Female | Percentage | Transgender |
|-------------|-------|------|------------|--------|------------|-------------|
| 2023 - 2024 | 179 | 62 | 34.63% | 116 | 64.80% | 1 |

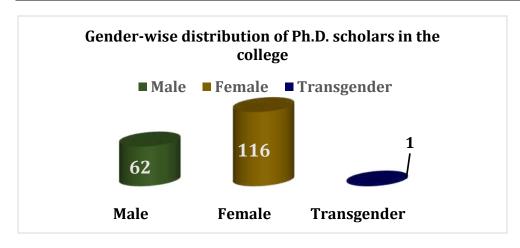
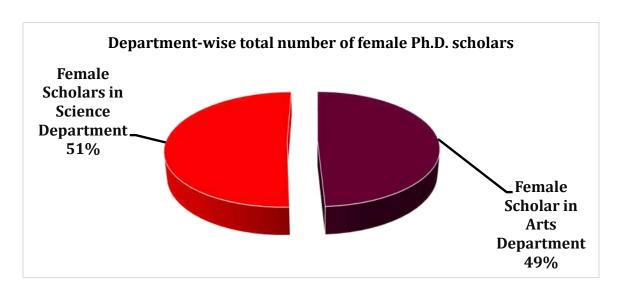


Table: IV. h. Department-wise total number of female Ph.D. scholars (2023-2024)

| Year | Female Scholar in Arts Department | Female Scholars in Science Department |
|-------------|--------------------------------------|---------------------------------------|
| 2023 – 2024 | 57 | 59 |



V. Students Category Wise Details:

Table: V. a. Category-wise distribution of female undergraduate students for the academic year 2023-2024

| Year | General | SC | ST | OBC | Total |
|-------------|---------|-----|----|------|-------|
| 2023 – 2024 | 147 | 293 | 4 | 1156 | 1600 |

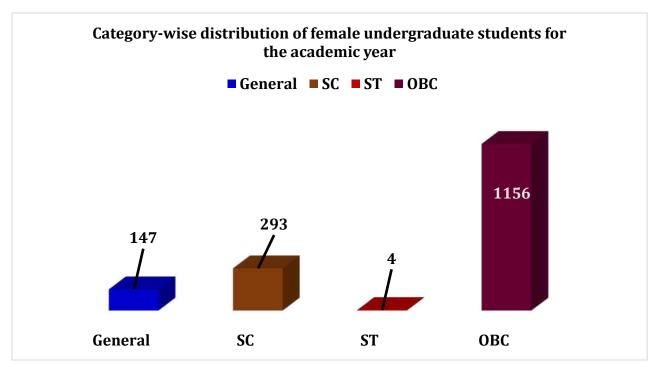


Table: V. b. Category-wise distribution of female postgraduate students for the academic year 2023-2024

| Year | General | SC | ST | OBC | Total |
|-------------|---------|----|----|-----|-------|
| 2023 – 2024 | 50 | 65 | 3 | 349 | 467 |

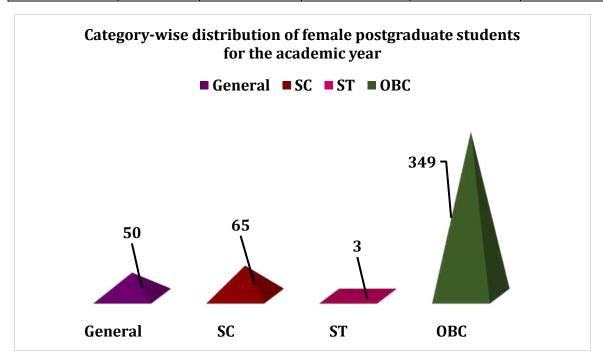
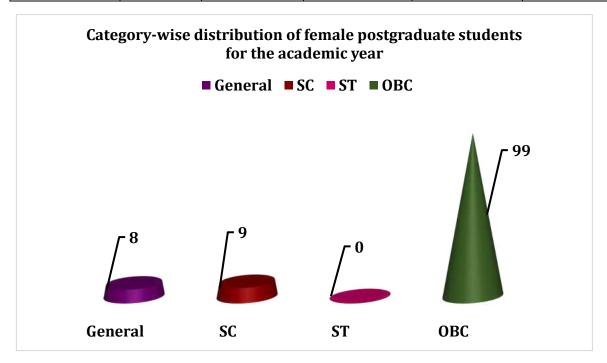


Table: V. c. Category-wise distribution of female Ph. D Scholars for the academic year 2023-2024

| Year | General | SC | ST | OBC | Total |
|-------------|---------|----|----|-----|-------|
| 2023 – 2024 | 8 | 9 | 0 | 99 | 116 |



VI. Examination Result Analysis 2023 - 2024

Table: VI. a. Year-wise Performance of Female Undergraduate Arts Students

| Year | Appeared | Full Pass | Pass Percentage |
|----------|----------|-----------|-----------------|
| I year | 291 | 263 | 90.37% |
| II year | 322 | 296 | 91.92% |
| III year | 289 | 281 | 97.23% |

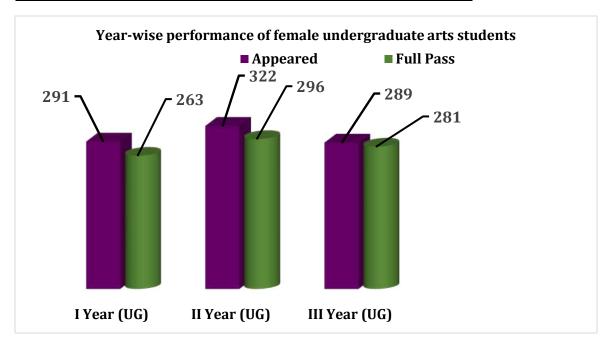


Table: VI. b. Year-wise Performance of Female Undergraduate Science Students

| Year | Appeared | Full Pass | Pass Percentage |
|----------|----------|-----------|-----------------|
| I year | 243 | 214 | 88.0% |
| II year | 216 | 202 | 93.5% |
| III year | 176 | 175 | 99.4% |

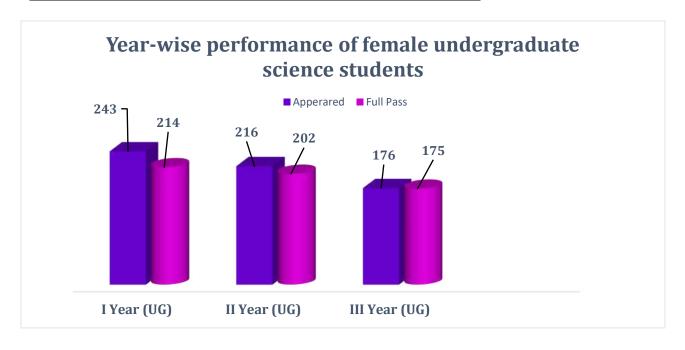


Table: VI. c. Year-wise Performance of Female Postgraduate Arts Students

| Year | Appeared | Full Pass | Pass Percentage |
|---------|----------|-----------|-----------------|
| I year | 101 | 93 | 92.1% |
| II year | 72 | 69 | 95.8% |

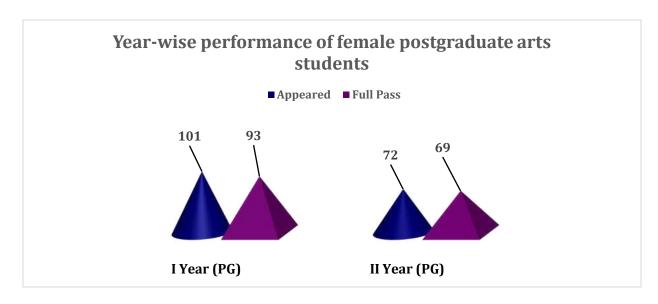
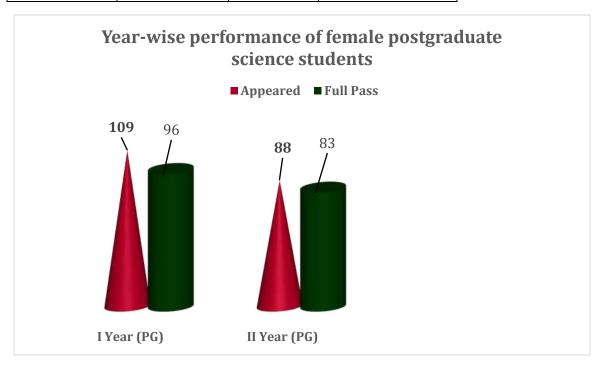


Table: VI. d. Year-wise Performance of Female Postgraduate Science Students

| Year | Appeared | Full Pass | Pass Percentage |
|---------|----------|-----------|-----------------|
| I year | 109 | 96 | 88.0% |
| II year | 88 | 83 | 94.3% |



VII. Scholarship Details:

a. SC / ST Post Matric Scholarship:

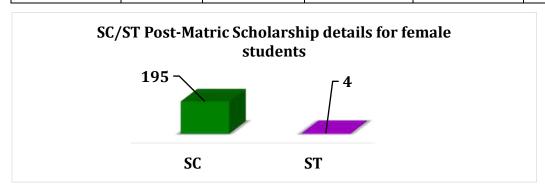
Arts students: Rs. 4472

Science Students: Rs. 5512 + Lab fee

Hostel Fee: Rs. 3000

Table: VII. a. SC/ST Post-Matric Scholarship details for female students (2023-2024)

| Year | General | SC | ST | OBC | Total |
|-------------|---------|-----|----|-----|-------|
| 2023 – 2024 | - | 195 | 4 | - | 199 |



b. TN. Govt. Pudhumai Penn Scheme:

Yearly 12000 in one female student

Total Amount: $100 \times 12000 = 12,00,000/$ -

c. OBC Post Matric Scholarship Details

Arts students: 2275

Science department Students: 2594 + lab Fee

Hostel Fee: Rs. 3600

Table: VII. c. OBC Post-Matric Scholarship: Details for female students (2023-2024)

| Year | General | SC | ST | OBC | Total |
|-------------|---------|----|----|-----|-------|
| 2023 – 2024 | 0 | 0 | 0 | 259 | 259 |

Table – VII. d. JES Details for Female students for the academic year 2023 – 2024 Jesuit Educational Scholarship:

Total Amount: Rs. 11,86,500

| Year | General | SC | ST | OBC | Total |
|-------------|---------|----|----|-----|-------|
| 2023 – 2024 | 10 | 40 | 0 | 133 | 183 |

Table – VII. e. Ph. D Scholar Fellowship (2023 – 2024)

| Year | Boys | Girls | Total |
|-------------|------|-------|-------|
| 2023 – 2024 | 11 | 4 | 15 |

Table – VII. f. Beneficiaries of One Rupee Scheme (2023 – 2024)

Total Amount: Rs. 1,14,000

Total amount received by Girl Students from One Rupee a day scheme – Rs. 60,000/-

| Year | Boys | Girls | Total |
|-------------|------|-------|-------|
| 2023 – 2024 | 17 | 15 | 32 |

Table – VII. g. Beneficiaries of Break Fast & Mid-Day Meal Scheme (2023 – 2024)

Total Amount: Rs. 5, 25, 887/-

| Year | Boys | Girls | Total |
|-------------|------|-------|-------|
| 2023 – 2024 | 168 | 105 | 273 |

VIII. Placement:

Table – VIII. a. Gender-wise details of placement for the Academic Year 2023 – 2024

| Ma | ale | Female | | |
|-----|-----|--------|-----|--|
| 452 | 57% | 347 | 43% | |

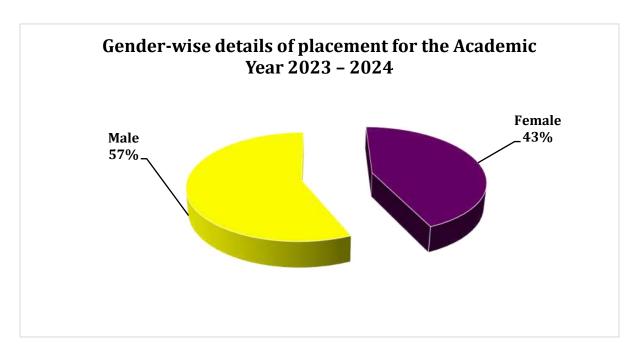


Table – VIII. b. Placement Details of Female Students for the Academic Year 2023 – 2024

| Year | PG Students | UG Students |
|-------------|-------------|-------------|
| 2023 – 2024 | 100 | 247 |

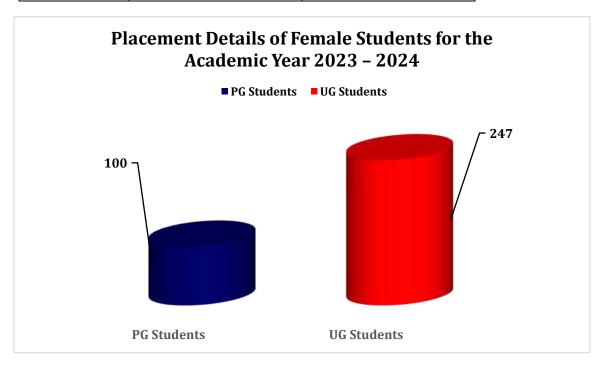


Table – VIII. c. Placement Details of Female Under Graduate (UG) Students for the Academic Year 2023 – 2024

| Year | Arts | Science |
|-------------|------|---------|
| 2023 – 2024 | 154 | 93 |

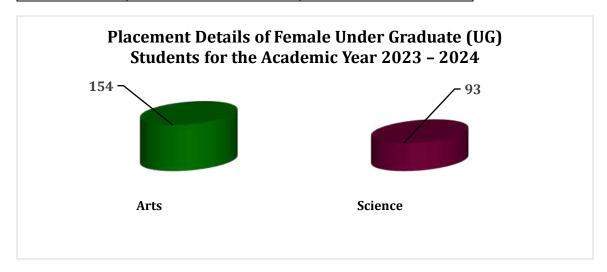
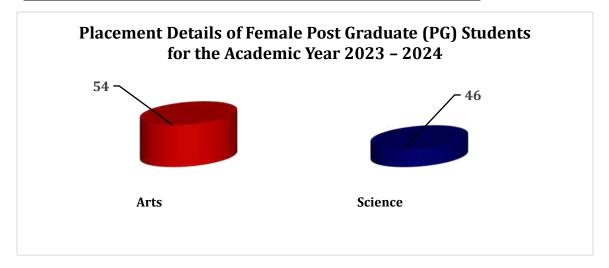


Table – VIII. d. Placement Details of Female Post Graduate (PG) Students for the Academic Year 2023 – 2024

| Year | Arts | Science |
|-------------|------|---------|
| 2023 – 2024 | 54 | 46 |



IX. Higher Studies:

Table – IX. a. Gender-wise details of the total number of students pursuing higher studies for the Academic Year 2023 – 2024

| Male | | Female | |
|------|-----|--------|-----|
| 135 | 48% | 147 | 52% |

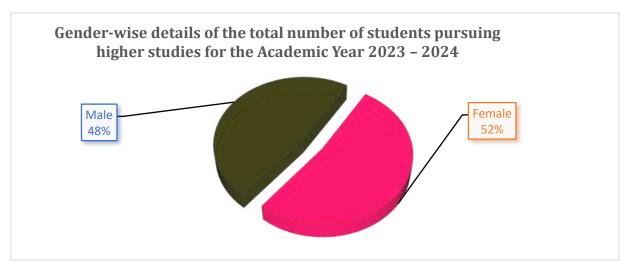


Table – IX. b. No. of Female Students pursuing higher studies for the Academic Year 2023 – 2024

| Year | PG Students | UG Students |
|-------------|-------------|-------------|
| 2023 – 2024 | 9 | 138 |

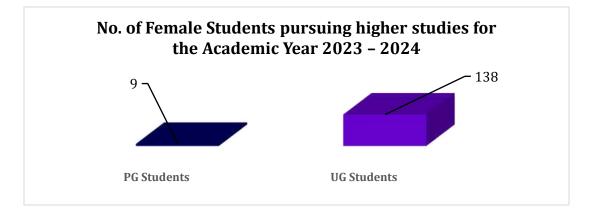


Table –IX. c. Number of Female Arts and Science Under Graduate (UG) Students pursuing higher studies for the Academic Year 2023 – 2024

| Year | Arts | Science |
|-------------|------|---------|
| 2023 – 2024 | 71 | 67 |

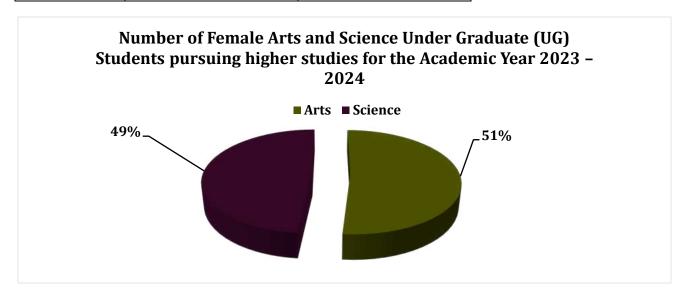
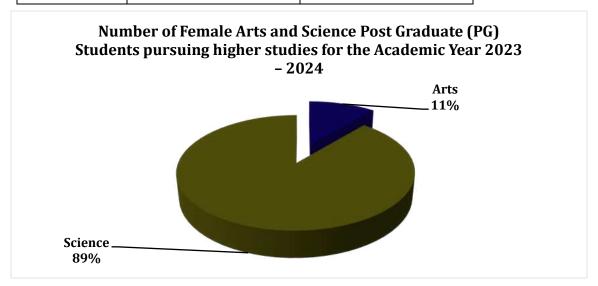


Table –IX. d. Number of Female Arts and Science Post Graduate (PG) Students pursuing higher studies for the Academic Year 2023 – 2024

| Year | Arts | Science |
|-------------|------|---------|
| 2023 – 2024 | 1 | 8 |



X. Service Organizations

Table – X. a. NCC Enrollment Details (2023 – 2024)

| Year | Boys | Girls | Total |
|-------------|------|-------|-------|
| 2023 – 2024 | 67 | 37 | 104 |

CUO Sasmitha K (Economics Department) progressed up to IGC RDC.

LCPL Prema B advanced up to IGC TSC (2nd year cadet).

Table – X. b. NSS Enrollment Details (2023 – 2024)

| Year | Boys | Girls | Total |
|-------------|------|-------|-------|
| 2023 – 2024 | 293 | 191 | 484 |

Table – X. c. NSS & YRC Blood Doner List (2023 – 2024)

| Year | Boys | Girls | Total |
|-------------|------|-------|-------|
| 2023 – 2024 | 156 | 51 | 207 |

X. d. Centre For Women's Studies - 2023 - 2024

- ➤ Basic Tailoring' and 'Basic Auri Work' for the women students of the college.
- ➤ Nearly 60 students were trained by a Certified Trainer.

XI. Sports

Table – XI. a. Inter Department Tournaments (2023 – 2024)

| Game Date | | Total No. of Participations |
|--------------|---|-----------------------------|
| Badminton | 20 th January 2024 | 95 |
| Throwball | 22 nd to 24 th Jan 2024 | 264 |
| Table Tennis | 15 th to 17 th Feb 2024 | 52 |
| Chess | 17 th Feb 2024 | 60 |

101st Sports Day

RESULT OF WOMEN EVENTS 23-24

Table - XI. b. 100 Meter Dash

Total No. of Women Students Participations: 41

| Place | Name | Reg. No. | Department | Timing |
|-------|------------|----------|-------------|--------|
| I | Lithika. S | 21UEC116 | Economics | 14.66 |
| II | Varshni. R | 22UEN143 | English (I) | 14.79 |
| III | Priya | 22UTA544 | Tamil | 14.98 |

Table – XI. c. 200 Meter

Total No. of Women Students Participations: 35

| Place | Name | Reg. No. | Department | Timing |
|-------|----------------|----------|-------------|--------|
| I | Lithika. S | 21UEC116 | Economics | 32.12 |
| II | Varshni. R | 22UEN143 | English (I) | 33.79 |
| III | Arokia Mary. A | 21UEN163 | English (I) | 36.71 |

Table – XI. d. 400 Meter

Total No. of Women Students Participations: 26

| Place | Name | Reg. No. | Department | Timing |
|-------|---------------|----------|--------------------|---------|
| I | Rajeshwari. G | 23UCO665 | Commerce (II) | 1.20.28 |
| II | Kasthuri. C | 22UZO125 | Zoology | 1.23.77 |
| III | Ashmitha. A | 22UCC560 | Corporate Sec.ship | 1.28.53 |

Table – XI. e. 800 Meter

Total No. of Women Students Participations: 11

| Place | Name | Reg. No. | Department | Timing |
|-------|---------------|----------|------------|---------|
| I | Selva Rani | 21UBO127 | Botany | 3.31.56 |
| II | Nanthini. M | 23UEC107 | Economics | 3.39.65 |
| III | Muthu Lakshmi | 23UBO134 | Botany | 3.45.56 |

Table – XI. f. 100 M Hurdle

Total No. of Women Students Participations: 11

| Place | Name | Department |
|-------|---------------|-------------|
| I | Banu Mathi. V | English (I) |
| II | Kanimozhi | Commerce |
| III | Priya | Tamil |

Table – XI. g. <u>1500 Meter</u>

Total No. of Women Students Participations: 19

| Place | Name | Reg. No. | Department | Timing |
|-------|----------------|----------|-------------|---------|
| I | Selva Rani | 21UBO127 | Botany | 7.43.90 |
| II | Sahaya Mary. S | 23PSW513 | Social Work | 7.57.40 |
| III | Subashini | 23PSW515 | Social Work | 8.01.84 |

Table - XI. h. <u>Discus Throw</u>

Total No. of Women Students Participations: 35

| Place | Name | Reg. No. | Department | Performance |
|-------|-------------|----------|----------------------------|-------------|
| I | Nithya | 21UCO112 | Commerce (I) | 24.82Mts |
| II | Ramika Mary | 22UCH111 | Chemistry | 21.07Mts |
| III | Inthra. P | 21UCC504 | Corporate Secretaryship | 19.13Mts |

Table - XI. i. <u>Javelin Throw</u>

Total No. of Women Students Participations: 23

| Place | Name | Reg. No. | Department | Performance |
|-------|------------------|----------|--------------|-------------|
| I | Nithya | 21UCO112 | Commerce (I) | 24.66Mts |
| II | Pearlin Febbi | 23PSW502 | Social Work | 18.59Mts |
| III | Regina Roslin. S | 21UBC557 | B.Com (II) | 16.69Mts |

Table – XI. j. Long Jump

Total No. of Women Students Participations: 24

| Place | Name | Reg. No. | Department | Performance |
|-------|-------------------|----------|----------------------|-------------|
| I | Jefrin Jerisha. F | 23PCA517 | Computer Application | 4.25 |
| II | Lithika. S | 21UEC116 | Economics | 4.22 |
| III | Lourdmary. M | 21UCS129 | Computer Science(I) | 3.61 |

Table – XI. k. Shot-Put

Total No. of Women Students Participations: 34

| Place | Name | Reg. No. | Department |
|-------|---------------------|----------|-------------------------|
| I | Jenifer | 22PBO112 | Botany |
| II | Maria Joseph Albino | 22UZO125 | Zoology |
| III | Ashmitha. K. S | 22UCC550 | Corporate Secretaryship |

Table – XI. l. Triple Jump

Total No. of Women Students Participations: 12

| Place | Name | Reg. No. | Department | Performance |
|-------|-------------------|----------|----------------------|-------------|
| I | Lithika. S | 21UEC116 | Economic | 9.01Mts |
| II | Varshini. R | 22UEN143 | English (I) | 8.56Mts |
| III | Jefrin Jerisha. F | 23PCA517 | Computer Application | 8.51Mts |

|--|

Overall total participation

| Track Event | 222 |
|-------------|-----|
| Field Event | 128 |

Overall total prize winners

| Sports day women Overall total prize winners | 57 |
|--|----|
|--|----|

Table – XI. m. MS University Inter – Collegiate Participation (Women) 2023 – 2024)

| Name of the Game | Total No. of Participation |
|--------------------|----------------------------|
| Swimming | 01 |
| Tennis | 05 |
| Basketball | 09 |
| Football-13 | 13 |
| Fencing And Boxing | 03 |
| Table Tennis | 05 |

Table – XI. n. Inter – University Participation (Women) 2023 – 2024)

| T. Sameswari (22UPE510) | South Zone Inter University <u>Tennis</u> (Women) Championship Tournament |
|-------------------------|---|
| T. Sameswari (22UPE510) | South Zone Inter University Football (Women) Championship |

Table - XI. o. Achievements of women students in MS University Inter College Competitions (2023 - 2024)

| Name of the Game | Place / Performance |
|---------------------|-----------------------------|
| Women Tennis Team | Runner Up |
| Women Swimming team | Third Place |
| R. Madhu Shalini | Three Silver medals and one |
| (23UPE538) | Bronze Medals |

XII. Prize Winning List for The Academic Year 2023 – 2024

Table – XII. a. Shift I Departments Prize List (2023 – 2024)

| Year | Boys | Girls | Total |
|-------------|------|-------|-------|
| 2023 – 2024 | 28 | 76 | 104 |

Table – XII. b. Shift II Departments Prize List (2023 – 2024)

| Year | Boys | Girls | Total |
|-------------|------|-------|-------|
| 2023 – 2024 | 38 | 109 | 147 |

Table – XII. c. Endowment Prize List (2023 – 2024)

Total Endowment Prize Amount: Rs. 2,61,380

Girls Won wining Amount: Rs. 1,65,230

| Year | Boys | Girls | Total |
|-------------|------|-------|-------|
| 2023 – 2024 | 79 | 127 | 206 |

XI. Women are given justified representation in all institutional committees / academic/ administrative bodies (Details of Committees)

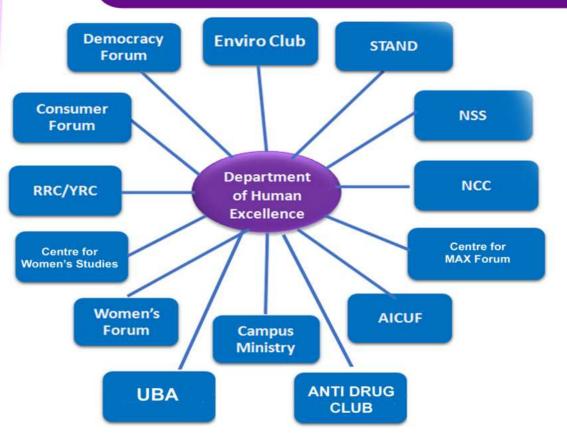
| S. No | Committees / Cells | Male | Percentage | Female | Percentage |
|-------|--|------|------------|--------|------------|
| 1. | Governing Body | 19 | 82.61 | 4 | 17.39 |
| 2. | Academic Council | 36 | 78.26 | 10 | 21.74 |
| 3. | Finance Committee | 5 | 100 | 0 | 0 |
| 4. | Internal Quality Assurance cell | 24 | 68.57 | 11 | 31.43 |
| 5. | IQAC External Peer Team | 2 | 50 | 2 | 50 |
| 6. | College Council | 41 | 64.1 | 23 | 35.9 |
| 7. | Planning & Evaluation Committee | 16 | 69.57 | 7 | 30.43 |
| 8. | Curriculum Development Cell | 10 | 66.67 | 5 | 33.33 |
| 9. | Academic Audit Committee | 4 | 66.67 | 2 | 33.33 |
| 10. | UGC Affairs Committee | 3 | 75 | 1 | 25 |
| 11. | CPE Advisory Committee | 2 | 100 | 0 | 0 |
| 12. | Examination Committee | 6 | 60 | 4 | 40 |
| 13. | Awards Committee | 23 | 79.31 | 6 | 20.69 |
| 14. | Admission Committee | 5 | 100 | 0 | 0 |
| 15. | Library Committee | 7 | 87.5 | 1 | 12.5 |
| 16. | Purchase Committee | 7 | 100 | 0 | 0 |
| 17. | Appeals and Grievances Committee | 7 | 87.5 | 1 | 12.5 |
| 18. | Industry – Academia Cell | 6 | 100 | 0 | 0 |
| 19. | Student Welfare Committees – Students Council | 8 | 72.73 | 3 | 27.27 |
| 20. | Girl Students' Welfare Committee | 1 | 16.67 | 5 | 83.33 |
| 21. | College Students Grievance Redressal Cell (CSGRC) | 5 | 71.43 | 2 | 28.57 |
| 22. | College Staff Grievance Redressal Cell | 4 | 80 | 1 | 20 |
| 23. | Sexual Harassment Committee Internal complaints Committee (ICC) | 1 | 11.11 | 8 | 88.89 |
| 24. | Anti – Ragging Committee | 9 | 75 | 3 | 25 |

| 25. | Anti-Ragging Squad | 7 | 77.78 | 2 | 22.22 |
|-----|---|----|--------|----|--------|
| 26. | Student Discipline Committee | 8 | 72.73 | 3 | 27.27 |
| 27. | SC / ST Cell | 4 | 80 | 1 | 20 |
| 28. | Sports and Games Cell | 10 | 83.33 | 2 | 16.67 |
| 29. | Research Cell | 61 | 67.03 | 30 | 32.97 |
| 30. | Startup and Incubation Council | 6 | 75 | 2 | 25 |
| 31. | Intellectual Property Rights (IPR) Cell | 5 | 71.43 | 2 | 28.57 |
| 32. | Career Guidance & Placement cell | 7 | 87.5 | 1 | 12.5 |
| 33. | Bridge Course | 2 | 50 | 2 | 50 |
| 34. | Naan Mudhalvan | 2 | 66.67 | 1 | 33.33 |
| 35. | National Testing Service | 3 | 75.00 | 1 | 25.00 |
| 36. | National Cadet Corps 5 (TN) BN NCC | 1 | 50.00 | 1 | 50.00 |
| 37. | National Service Scheme (NSS) Unit 31, 32, 34, 150, 175 | 3 | 60.00 | 2 | 40.00 |
| 38. | Youth Red Cross, Blood Donors Club & Red Ribbon Club | 6 | 66.67 | 3 | 33.33 |
| 39. | UNNAT BHARAT ABIYAN | 5 | 55.56 | 4 | 44.44 |
| 40. | Anti Drug Club | 4 | 66.67 | 2 | 33.33 |
| 41. | Standard Club | 4 | 100.00 | 0 | 0.00 |
| 42. | Student Training and Action for Neighbourhood Development (STAND) Programme | 5 | 71.43 | 2 | 28.57 |
| 43. | Campus Ministry | 11 | 61.11 | 7 | 38.89 |
| 44. | FINE ARTS | 6 | 50.00 | 6 | 50.00 |
| 45. | AICUF | 7 | 63.64 | 4 | 36.36 |
| 46. | St. Vincent De Paul Society | 4 | 57.14 | 3 | 42.86 |
| 47. | Vincent De Paul Typewriting Institute | 0 | 0.00 | 3 | 100.00 |
| 48. | ENVIRO Club | 5 | 50.00 | 5 | 50.00 |
| 49. | Consumer Forum | 6 | 100.00 | 0 | 0.00 |
| 50. | Democracy Forum and Electoral Literacy Club | 8 | 80.00 | 2 | 20.00 |
| 51. | QUIZ Club | 6 | 66.67 | 3 | 33.33 |

| 52. | Cell for Rural Entrepreneurship Development | 8 | 100.00 | 0 | 0.00 |
|-----|--|-----|--------|-----|-------|
| 53. | Cell for Persons with Differently Abled Skills (PwD) | 2 | 50.00 | 2 | 50.00 |
| 54. | Centre for Women's Studies (CWS) | 1 | 12.50 | 7 | 87.50 |
| 55. | ARRUPE Academy for Vocational Education (AAVE) | 5 | 71.43 | 2 | 28.57 |
| 56. | MAX FORUM | 7 | 77.78 | 2 | 22.22 |
| 57. | MAGIS Club | 4 | 66.67 | 2 | 33.33 |
| 58. | Veerama Munivar Tamil Sangam | 2 | 100.00 | 0 | 0.00 |
| 59. | Alumni Association | 10 | 90.91 | 1 | 9.09 |
| 60. | Standing Committee of Governing Body | 6 | 100.00 | 0 | 0.00 |
| 61. | Internal Compliance Committee (As per the Policy Statement of Jesuit Madurai Province) | | 40.00 | 3 | 60.00 |
| 62. | Calendar Committee | 4 | 66.67 | 2 | 33.33 |
| 63. | College Magazine Committee | 4 | 50.00 | 4 | 50.00 |
| 64. | Editors of Research Journals | 7 | 100.00 | 0 | 0.00 |
| 65. | College Choir | 3 | 30.00 | 7 | 70.00 |
| 66. | Xavier Health Centre | 2 | 66.67 | 1 | 33.33 |
| | Grand Total | 514 | 69.46 | 226 | 30.54 |



Department of Human Excellence



- Safety and Security for women students
- > 175 CCTV cameras
- Hostels for women students
- Srievance Redressal Committee (for staff and students)
- Sexual Harassment Prevention Cell
- Women Counselors
- Tutor ward System
- NSS Women wings
- NCC Women Participation
- Representation of women students in Student Council
- Internal Compliants Committee



97th graduation day 10.02.2024





98th graduation day 27.04.2024





101st SPORTS DAY - 11.08.2023





Yoga





INDECO'23





NCC - WOMENS





IQAC





NSS WOMEN STUDENT - 2 UNIT

NSS (UNIT - 31)



NSS (UNIT - 32)







PONGAL CELEBRATION





STUDENT COUNCIL





HOSTELS



Mother Teresa Women's Hostel for UG Girl Students





Anti Drug Club, Women's Forum & Centre for Women's Studies



Conclusion:

The Gender Audit Data 2023-2024 report is detailed and insightful, shows that the female representation in academics, research, administration and even in extra curriculars was notable. The issuance of gender-sensitive curricula, girl students scholarships as well as active inclusion measures clearly demonstrate the institution's efforts towards gender equality. This shows commitment to fostering an inclusive and empowering educational environment through the data-driven approach, diverse leadership representation, and concerns about campus safety.

Suggestions and Recommendations by External Members

- * Conduct periodic gender sensitization workshops for staff, faculty, and students.
- ❖ Provide separate and well-maintained restrooms for all genders across campus.
- ❖ Ensure the presence of gender-neutral restrooms and facilities for persons with disabilities.
- ❖ Introduce gender studies and diversity-focused courses to raise awareness.
- Offer mentorship programmes specifically for female and marginalized gender students.
- ❖ It would be better if the leadership roles held by females, whether faculty or student representatives, in various clubs and committees are clearly depicted separately.
- ❖ For the SC/ST or Jesuit Scholarship, the ratio of female candidates benefiting from these scholarships should be clearly represented.

External Members:

| Name | Designation | Signature |
|--------------------------------|---|--|
| Dr. E. Enanalap Periyar | Assistant Professor Director i/c - Youth Welfare Department Department of Criminology and Criminal Justice Manonmaniam Sundaranar University Tirunelveli – 627 012 | Dr E ENANALAP PERIYAR M.Sc.,M.A.,M.Phil.,PGDRDA,PGDSW.,Ph.D., Assistant Professor Dept of Criminology and Criminal Justice Manonmaniam Sundaranar University Tirunelveli-627 Cd.2. Cell:97893 91780 |
| Lt. Dr. E. Angel Saral Rose | Assistant Professor & Associate NCC Officer Sarah Tucker College (Autonomous) Perumalpuram, Tirunelveli Tamil Nadu – 627007 | Lt.Dr.E.ANGEL SARAL ROSE Associate NCC Officer 3(TN) Girls BN NCC Regd.No:NCC/14310148 Sarah Tucker College Tirunelvell-627007. |
| Mrs. M. Vinodhini | Assistant Professor of Computer Science Assistant Coordinator Internal Quality Assurance Cell Rose Mary College of Arts & Science Kongandanparai Tirunelveli | Mrs. M. ViNODHINI Assistant Coordinator Internal Quality Assurance Cell Assistant Professor of Computer Scie: Rose Mary College of Arts & Scient Kongandanparal, Tirunelveli |
| Mrs. J. Sundara Kani | Social Worker PACHE Trust Tirunelveli | PACINE PRUST, 11- Composite Project, 1311 Sin Street, Rajandra Nac |

Palayamkottai, Brunelustir 627 892



Internal Quality Assurance Cell (IQAC)
St. Xavier's College (Autonomous), Palayamkottai - 627002 Internal Gender Audit - Data Analysis 2023-2024





Internal Quality Assurance Cell (IQAC)
St. Xavier's College (Autonomous), Palayamkottai - 627002 External Gender Audit - Data Analysis 2023-2024





Internal Quality Assurance Cell (IQAC)

St. Xavier's College (Autonomous), Palayamkottai - 627002 External Gender Audit - Data Analysis 2023-2024





ST. XAVIER'S COLLEGE

(Autonomous)

PALAYAMKOTTAI - 627 002, TAMILNADU - INDIA

(Recognized as "College with Potential for Excellence" by UGC) (Accredited at A++ Grade with a CGPA of 3.66 out of 4 in IV Cycle by NAAC)

Tel Mobile Fax E-mail

(Off) 0462 - 2560744 (Off) 93618 98870 0462-2561765

sxcprin@stxavierstn.edu.in sxcprin@gmail.com

Website www.stxavierstn.edu.in

Lr. No: SXC - 2024-2025/IQAC:100, Dated: 10.02.2025

To

Dr. E. Enanalap Periyar

Assistant Professor

Director i/c - Youth Welfare Department

Department of Criminology and Criminal Justice

Manonmaniam Sundaranar University

Abishekapatti

Tirunelveli - 627 012

Email Id: enanalapperiyar.gov@gmail.com

Dear Sir / Madam,

Greetings!

You are cordially invited to the External Gender Audit to be held on 13.02.2025 at 11.30 a.m in Conference Hall. Kindly accept this short notice and make it convenient to attend the meeting and share your valuable suggestions for quality enhancement.

Thanking You.



Principal PRINCIPAL AVIER'S COLLEGE (Autonomous) PALAYAMKOTTAI



ST. XAVIER'S COLLEGE

(Autonomous)

PALAYAMKOTTAI - 627 002, TAMILNADU - INDIA

(Recognized as "College with Potential for Excellence" by UGC)
(Accredited at A++ Grade with a CGPA of 3.66 out of 4 in IV Cycle by NAAC)

Tel Mobile Fax E-mail

Website

(Off) 0462 - 2560744 (Off) 93618 98870

: 0462-2561765

sxcprin@stxavierstn.edu.in sxcprin@gmail.com

sxcprin@gmail.com www.stxavierstn.edu.in

Lr. No: SXC - 2024-2025/IQAC:101, Dated: 10.02.2025

To

Lt. Dr. E. Angel Saral Rose

Assistant Professor & Associate NCC Officer

Sarah Tucker College (Autonomous)

Perumalpuram

Tirunelveli

Tamil Nadu - 627007

Dear Sir / Madam,

Greetings!

You are cordially invited to the External Gender Audit to be held on 13.02.2025 at 11.30 a.m in Conference Hall. Kindly accept this short notice and make it convenient to attend the meeting and share your valuable suggestions for quality enhancement.

Thanking You.

Principal PRINCIPAL

PRINCIPAL
ST. XAVIER'S COLLEGE
(Autonomous)

PALAYAMKOTTAI



ST. XAVIER'S COLLEGE

(Autonomous)

PALAYAMKOTTAI - 627 002, TAMILNADU - INDIA

Tel Mobile Fax

E-mail

Website

(Off) 0462 - 2560744 (Off) 93618 98870

: 0462-2561765

sxcprin@stxavierstn.edu.in

sxcprin@gmail.com www.stxavierstn.edu.in

Lr. No: SXC - 2024-2025/IQAC:103, Dated: 10.02.2025

To

Mrs. M. Vinodhini

Assistant Coordinator

Internal Quality Assurance Cell

Rose Mary College of Arts & Science

Kongandanparai

Tirunelveli

Dear Sir / Madam,

Greetings!

You are cordially invited to the External Gender Audit to be held on 13.02.2025 at 11.30 a.m in Conference Hall. Kindly accept this short notice and make it convenient to attend the meeting and share your valuable suggestions for quality enhancement.

Thanking You.

Principal
PRINCIPAL
ST. XAVIER'S COLLEGE
(Autonomous)
PALAYAMKOTTAI



ST. XAVIER'S COLLEGE

(Autonomous)

PALAYAMKOTTAI - 627 002, TAMILNADU - INDIA

(Recognized as "College with Potential for Excellence" by UGC) (Accredited at A++ Grade with a CGPA of 3.66 out of 4 in $\overline{\text{IV}}$ Cycle by NAAC)

Tel Mobile Fax

E-mail

(Off) 0462 - 2560744 (Off) 93618 98870 0462-2561765

sxcprin@stxavierstn.edu.in sxcprin@gmail.com

Website : www.stxavierstn.edu.in

Lr. No: SXC - 2024-2025/IQAC:102, Dated: 10.02.2025

To

Mrs. J. Sundara Kani

Project Manager

PACHE Trust

Tirunelveli

Dear Sir / Madam,

Greetings!

You are cordially invited to the External Gender Audit to be held on 13.02.2025 at 11.30 a.m in Conference Hall. Kindly accept this short notice and make it convenient to attend the meeting and share your valuable suggestions for quality enhancement.

Thanking You.

Principal
PRINCIPAL
ST. XAVIER'S COLLEGE
(Autonomous)
PALAYAMKOTTAI



ST. XAVIER'S COLLEGE

(Autonomous)

PALAYAMKOTTAI - 627 002, TAMILNADU - INDIA

(Recognized as "College with Potential for Excellence" by UGC)
(Accredited at A++ Grade with a CGPA of 3.66 out of 4 in \(\overline{\text{IV}} \) Cycle by NAAC)

Tel : (Off) 0462 - 2560744 Mobile : (Off) 93618 98870 Fax : 0462-2561765

E-mail : sxcprin@stxavierstn.edu.in sxcprin@gmail.com

Website : www.stxavierstn.edu.in

Lr. No: SXC - 2024-2025/IQAC:104, Dated: 13.02.2025

To

Dr. E. Enanalap Periyar

Assistant Professor

Director i/c - Youth Welfare Department

Department of Criminology and Criminal Justice

Manonmaniam Sundaranar University

Abishekapatti

Tirunelveli - 627 012

Email Id: enanalapperiyar.gov@gmail.com

Dear Sir / Madam,

Greetings!

I am grateful to you for your valuable suggestions and guidance during the External Gender Audit held on 13.02.2025. I look forward to your ongoing support and in our academic journey.

Thanking You.

COLLEGE AND STATE OF THE STATE

Principal
PRINCIPAL
ST. XAVIER'S COLLEGI:
(Autonomous)
PALAYAMKOTTAL



ST. XAVIER'S COLLEGE

(Autonomous)

PALAYAMKOTTAI - 627 002, TAMILNADU - INDIA

(Recognized as "College with Potential for Excellence" by UGC) (Accredited at A++ Grade with a CGPA of 3.66 out of 4 in $\overline{\text{IV}}$ Cycle by NAAC)

Tel : (Off) 0462 - 2560744 Mobile : (Off) 93618 98870 Fax : 0462-2561765

E-mail : sxcprin@stxavierstn.edu.in

sxcprin@gmail.com

Website : www.stxavierstn.edu.in

Lr. No: SXC - 2024-2025/IQAC:105, Dated: 13.02.2025

To

Lt. Dr. E. Angel Saral Rose

Assistant Professor & Associate NCC Officer

Sarah Tucker College (Autonomous)

Perumalpuram

Tirunelveli

Tamil Nadu - 627007

Dear Sir / Madam,

Greetings!

I am grateful to you for your valuable suggestions and guidance during the External Gender Audit held on 13.02.2025. I look forward to your ongoing support and in our academic journey.

Thanking You.

Principal

PRINCIPAL ST. XAVIER'S COLLEGE (Autonomous)

PALAYAMKOTTAL



ST. XAVIER'S COLLEGE

(Autonomous)

PALAYAMKOTTAI - 627 002, TAMILNADU - INDIA

Tel : (Off) 0462 - 2560744 Mobile : (Off) 93618 98870 Fax : 0462-2561765

E-mail : sxcprin@stxavierstn.edu.in sxcprin@gmail.com
Website : www.stxavierstn.edu.in

Lr. No: SXC - 2024-2025/IQAC:107, Dated: 13.02.2025

To

Mrs. M. Vinodhini

Assistant Coordinator

Internal Quality Assurance Cell

Rose Mary College of Arts & Science

Kongandanparai

Tirunelveli

Dear Sir / Madam,

Greetings!

I am grateful to you for your valuable suggestions and guidance during the External Gender Audit held on 13.09.2024. I look forward to your ongoing support and in our academic journey.

Thanking You.

SCOULEGE LAG

PRINCIPAL
ST. XAVIER'S COLLEGE
(Autonomous)
PALAYAMKOTTAI



ST. XAVIER'S COLLEGE

(Autonomous)

PALAYAMKOTTAI - 627 002, TAMILNADU - INDIA

(Recognized as "College with Potential for Excellence" by UGC)
(Accredited at A++ Grade with a CGPA of 3.66 out of 4 in IV Cycle by NAAC)

Tel Mobile Fax

(Off) 0462 - 2560744 (Off) 93618 98870 0462-2561765

E-mail

sxcprin@stxavierstn.edu.in

sxcprin@gmail.com

Website : www.stxavierstn.edu.in

Lr. No: SXC - 2024-2025/IQAC:106, Dated: 13.02.2025

To

Mrs. J. Sundara Kani

Project Manager

PACHE Trust

Tirunelveli

Dear Sir / Madam,

Greetings!

I am grateful to you for your valuable suggestions and guidance during the External Gender Audit held on 13.02.2025. I look forward to your ongoing support and in our academic journey

Thanking You.

Principal
PRINCIPAL
ST. XAVIER'S COLLEGE
(Autonomous)
PALAYAMKUTTAI



Report on External Gender Audit 2023-2024

13.02.2025



Internal Quality Assurance Cell (IQAC) ST. XAVIER'S COLLEGE (AUTONOMOUS)

(Recognized as "College with Potential for Excellence" by UGC)
(Accredited at A⁺⁺ Grade with a CGPA of 3.66 / 4 in Cycle IV by NAAC)

PALAYAMKOTTAI - 627002



